


MONTHLY MEMBERSHIP PROGRESS REPORT

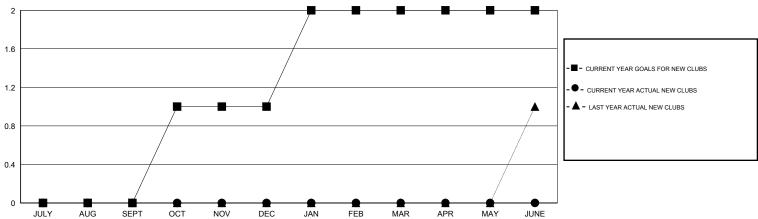
District 3 O

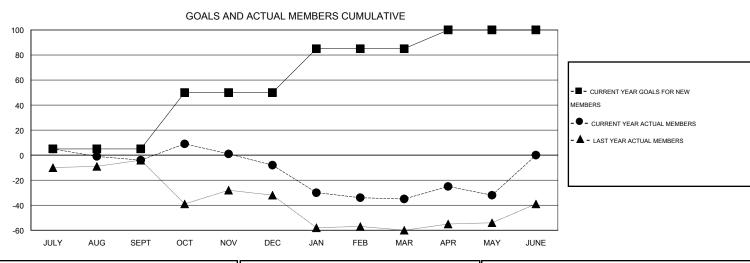
Results as of: 5/31/2015





GOALS AND ACTUAL NEW CLUBS CUMULATIVE





DROPPED CLUBS: 1		27 CLUBS OF 41 ADDED 1 OR MORE NEW MEMBERS	GENDER DISTRIBUTION		
			MALE FEMALE	596 (63.95%) 336 (36.05%)	
DROPPED MEMBERS			FEMALE	330 (30.0370)	
DECEASED	11	CLICK HERE FOR HEALTH ASSESSMENT DATA			242
CLUB CANCELLED	6		FAMILY UNIT MEMBERS		210
OTHER	125		HEAD OF HOUSEHOLD		102
TOTAL	142		NON-HEAD OF HOUSEHOLD		108